







Car and Light Truck BEAR-SML Wheel Alignment System: 6000 Series

SCOPE OF APPLICATION

- Our Deluxe Series configurations will take your service work in vehicle alignment to the next level.
- We offer the convenience of a single great looking console with wireless capabilities to increase your speed and volume in alignments.

Model B60-6008



The Ultimate in Wireless Remote Devices!



The i-MOTE -

- · Wearable on wrist.
- · Patent Pending.
- Brilliant Color display.
- Two 1.25" screens at 130x130 pixels.
- Displays alignment readings
- Left screen displays front readings.
- Right screen displays back readings.

SML SOFTWARE FOR CAR AND LIGHT TRUCK SYSTEMS

SML software displays all diagnostic, vehicle readings and adjustments in clear simple 3D color displays.







- Windows Platform
- Custom SML Software for Cars and Light Trucks.
- Easy to Set up.
- Fastest Caster Swing Ever.
- Heavy Duty and Universal Programs are also available.

We are the
"Alignment Specialists"
Visit us at:
www.cartek.com







Car and Light Truck BEAR-SML Wheel Alignment System: 4000 Series

SCOPE OF APPLICATION

Enhanced Series aligners bring it all together into one sturdy console for convenience and efficiency in alignment service work.





Œ (UL) • CSA

STANDARD ACCESSORIES FOR ALL SML CONFIGURATIONS





65-225E: Kit of 4 - 19.5" **Rim Clamps**





65-9001: Rim Clamps extension kits increase your clamping capacity to 24.5 inches. (Standard for 6000 Series only.)

SML WHEEL UNIT **KEY PAD**



SAVE TIME:

From the wheel units you can perform caster swing and run out to avoid unnecessary trips to the console.

BEAR'S Integrated Key Pad, incorporates an Electronic Level and Caster Swing Indicator with all the required controls for performing wheel alignments.



Sensor Configuration

WHY 8 SENSORS?

- With 8 Sensor technology you can quickly and easily measure: Front and Rear Toe, Rear Set Back, Scrub Angle, and Camber.

BEAR Alignment Systems Offer Low Cost of Ownership



Sacrificial Connector

- Simple Exchange Procedure.
- No Need for External Service.



RJ45 Conventional Computer Network Cable

- · Can Be Purchased Anywhere.
- Diminished Maintenance Costs.



Car and Light Truck BEAR-SML Wheel Alignment System: 2000 Series



SCOPE OF APPLICATION

- This a complete alignment system designed to fit any shop's budget.
- You can't afford NOT to have one.
- Economy Series
 configurations are
 compact, come in a
 robust design and
 will handle all your
 alignment needs.



SML WHEEL UNIT FEATURES FOR ALL SYSTEMS:



- Wheel units allow up to 8 degrees of tilt up or tilt down to clear under car obstructions such as mud flaps, fenders, and spoilers.
- Robust design.
- Easy calibration in the field.
- Can independently charge and work at the same time.
- All wheel units can measure wheel bases up to 600 inches.



From Modular to Deluxe Configurations the BEAR SML Line-Up is Set to Win!

No one offers more than BEAR.
Any SML alignment System in any product
series can be configured to align any vehicle
on the road today.

Now with a 5 Year Warranty!





1000 SERIES

Car and Light Truck BEAR-SML Wheel Alignment System: 1000 Series

SCOPE OF APPLICATION

- Modular Series equipment is ideal for the shop with budget and/or space constraints.
- If you already have a PC and a printer, a Modular SML configuration will quickly add alignment service to your business.



Ask About BEAR's Specialty Alignment Configurations

SML UNIVERSAL & HEAVY DUTY



Universal Car and Heavy Duty Aligners

Only BEAR makes it possible to align any vehicle on the road. From passenger vehicles to 18 wheel tractor trailers all with one system!



Heavy Duty Aligners

If your shop's service work is exclusively for heavy duty vehicles BEAR has an alignment platform that is just right for you!

BEAR ROBOTICS



BEAR Robotic Aligners


The highest quality alignment on earth is with BEAR! We bring the same robotics technology used by automotive manufacturers right to you shop! This system is ideal for highend vehicle service work or dealerships where volume and repeatability are a must!










SML Wheel Alignment Systems: Configurations and Accessories











CONFIGURATIONS

Number of Cameras Sensor Communication **SML Software** Cabinet Monitor 80 GB Platform Minimum GHZ & RAM Printer **Electrical Configuration** Cycle / Duty

1000 Series

2, 6 or 8 Wired or Wireless Car & Light Truck N/A **Customer Provides Customer Provides Customer Provides Customer Provides** 110 / 220 Volt 50 / 60 HZ

2000 Series

6 or 8 Wired or Wireless Car & Light Truck Compact 17" Flat Screen Windows 2.7 & 512 Optional 110 / 220 Volt 50 / 60 HZ

4000 Series

6000 Series 6 or 8 6 or 8 Wired or Wireless Wired Only Car & Light Truck Car & Light Truck Deluxe Tubular **Enhanced** 17" Flat Screen 17" Flat Screen Windows Windows 2.7 & 512 2.7 & 512 Standard Standard 110 / 220 Volt 110 / 220 Volt 50 / 60 HZ 50 / 60 HZ

STANDARD ACCESSORIES

OTHER SML ACCESSORIES

Remote Control Standard 19.5" Car & Light Truck Rim Clamp Kit Kit of 2 or 4 Steering Wheel Holder Standard **Brake Pedal Depressor** Standard Standard RJ45 Cables Standard Sacrificial Connectors Standard Optional Kit of 4 Rim Clamp Extensions (Extends to 24.5")

30-TT180: Passenger

Vehicle Turning Radius Plates.

30-TT200: A Pair of Heavy

Duty Turning Radius Plates.

Kit of 4 Standard Standard Standard Standard Optional

Standard

Standard

Optional

Kit of 4 Kit of 4 Standard Standard Standard Standard Standard Standard Standard Standard

New Multiple Rim Finger Hooks!

65-231 65-230 65-228

65-229

Standard

Standard

 Bear Promotional Gear is also available!

Visit our website for more of our innovations: cartek.com

Passion for Innovation

65-190: In-Rack Kit for

Universal Application.

Phone: 269-382-5080 Fax: 269-382-5087 sales@cartek.com www.cartek.com

DISTRIBUTED BY:

